DATASHEET

ITR8307/L24/TR8

Features

- Fast response time
- High sensitivity
- Cut-Off visible wavelength
- Thin
- Compact
- Pb free
- This product itself will remain within RoHS compliant version.
- Compliance with EU REACH.
- Compliance Halogen Free .(Br <900 ppm ,Cl <900 ppm , Br+Cl < 1500 ppm).

Description

ITR8307-L24/TR8 is a light reflection switch which includes a GaAs IR-LED transmitter and a NPN photo-transistor with a high photosensitive receiver for short distance, operating in the infrared range. Both components are mounted side- by- side in a plastic package.

Applications

- Camera
- VCR
- Floppy disk driver
- Cassette type recorder
- Various microcomputer control equipment

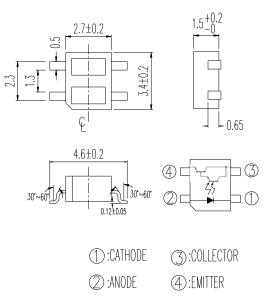
Device Selection Guide

Device No.	Chip Material			
IR	GaAlAs			
РТТ	Silicon			



EVERLIGHT

Package Dimensions



Absolute Maximum Ratings (Ta=25°C)

Parameter		Symbol	Rating	Unit
	Power Dissipation at(or below) 25°C Free Air Temperature	Pd	75	mW
	Reverse Voltage	V _R	5	V
Input	Forward Current	I _F	50	mA
	Peak Forward Current (*1) Pulse width $\leq 100 \mu s$, Duty cycle=1%	I _{FP}	1	А
Output	Collector Power Dissipation	P _C	75	mW
	Collector Current	I _C	50	mA
	Collector-Emitter Voltage	B V _{CEO}	30	V
	Emitter-Collector Voltage	B V _{ECO}	5	V
Operating Temperature		Topr	-40~+85	°C
Storage Temperature		Tstg	-40~+90	°C
Lead Soldering Temperature (*2)		Tsol	260	°C

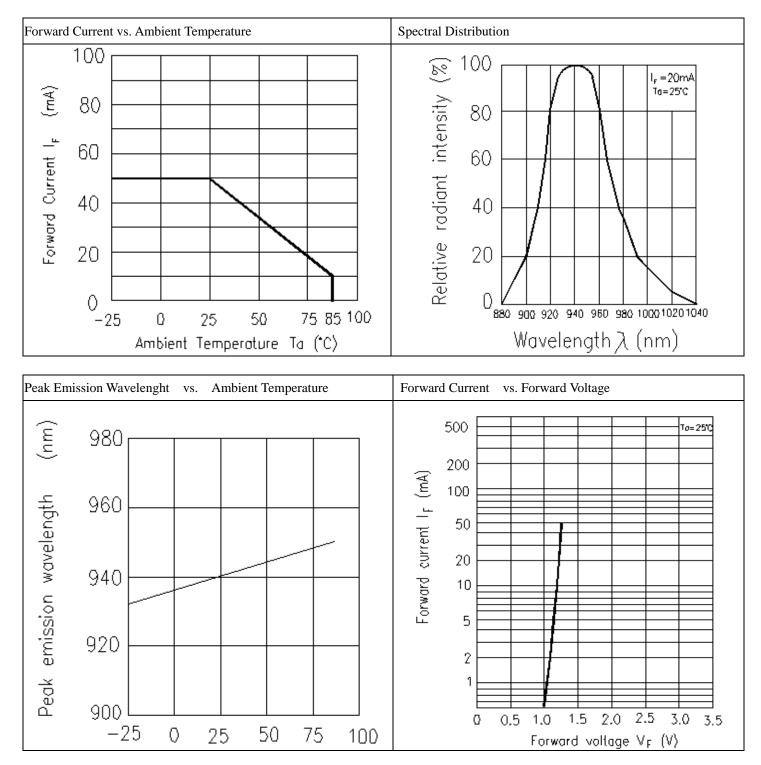
Notes: (*1) tw=100 µsec., T=10 msec. (*2) t=5 Sec

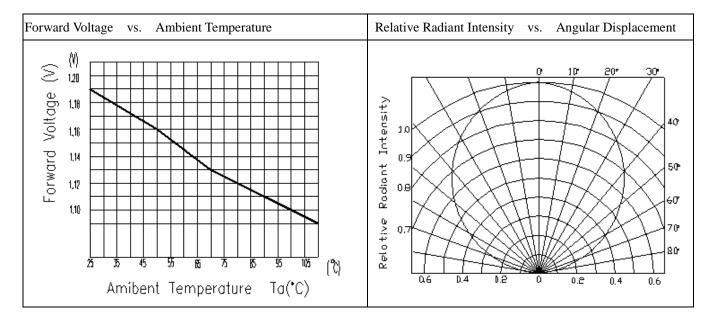
Electro-Optical Characteristics (Ta=25°C)

Parameter		Symbol	Min.	Тур.	Max.	Unit	Condition
Input	Forward Voltage	V_{F}		1.2	1.6	V	I _F =20mA
	Reverse Current	I _R			10	μΑ	V _R =5V
	Peak Wavelength	$\lambda_{ m P}$		940		nm	
Output	Dark Current	I _{CEO}			100	nA	V _{CE} =10V
	C-E Saturation Voltage	V _{CE} (sat)			1	V	I _C =2mA ,Ee=1mW/cm ²
Transfer Character istics	Light Current	I _C (ON)	0.5		15.0	mA	V _{CE} =2V I _F =4mA
	Leakage Current	Iceod			5	μΑ	V _{CE} =2V I _F =4mA
	Rise time	t _r		20		µ sec	V _{CE} =2V I _C =0.1mA
	Fall time	t _f		20		µ sec	$R_{\rm L}=1K\Omega$, d=1mm

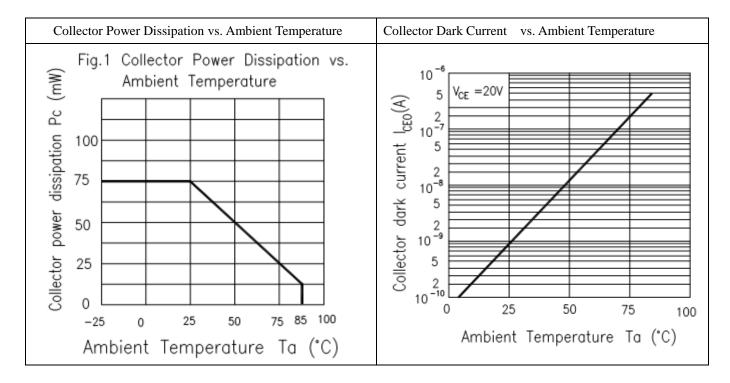
EVERLIGHT

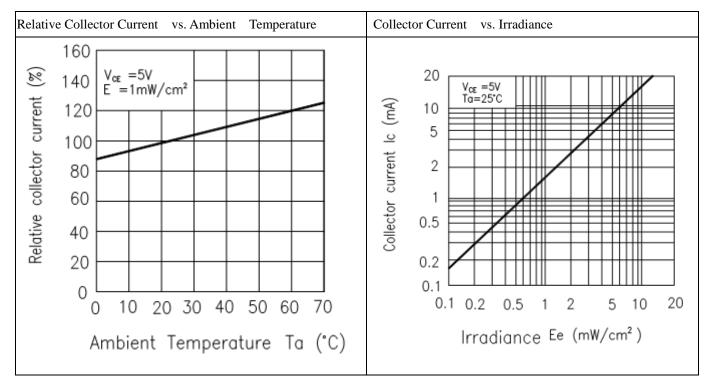
Typical Electrical/Optical/Characteristics Curves for IR

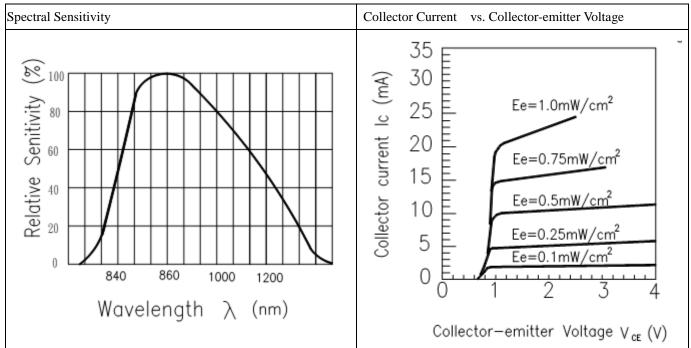




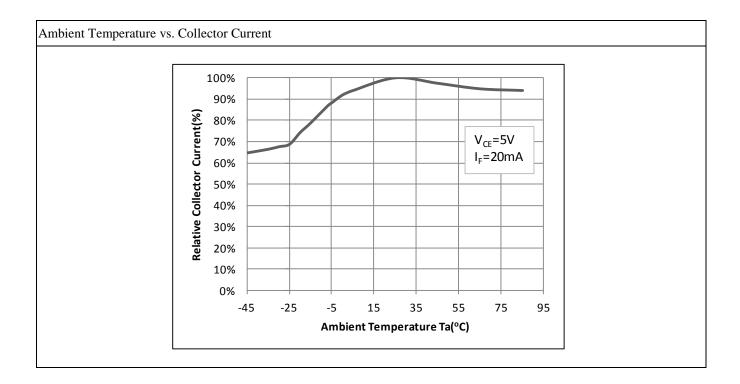
Typical Electro/Optical/Characteristics Curves for PT



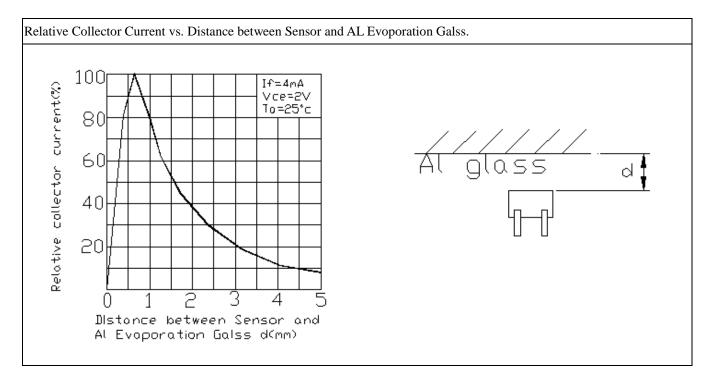


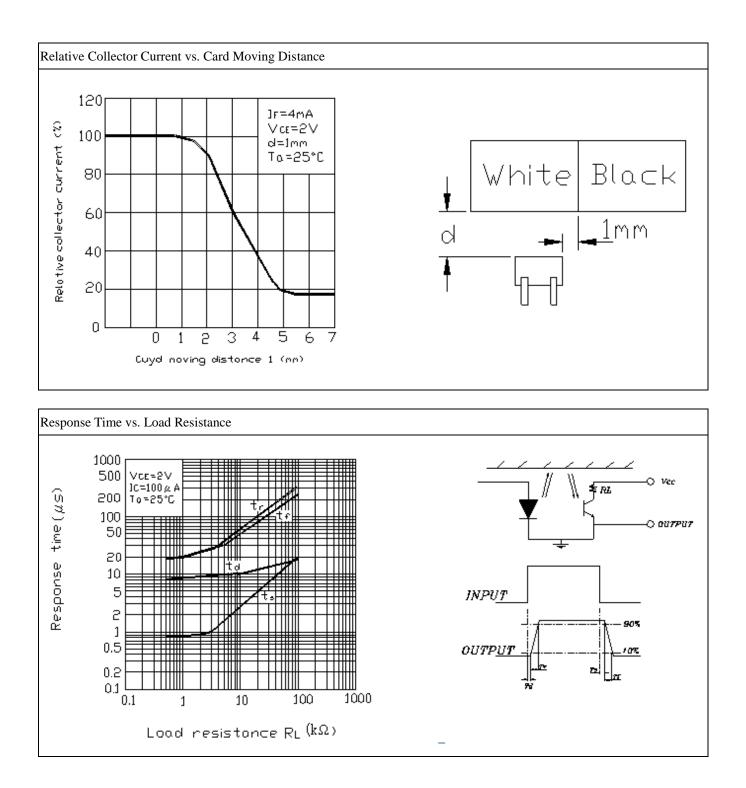






Typical Electrical/Optical/Characteristics Curves For ITR



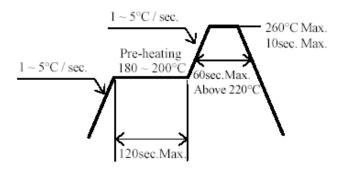


EVERLIGHT

Recommended Method of Storage

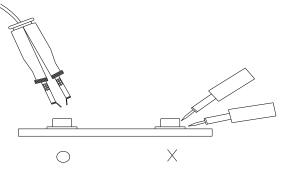
The following are general recommendations for moisture sensitive level (MSL) 4 storage and use:

- Shelf life in sealed bag: 12 months at < 40 °C and < 90% relative humidity (RH)
- After bag is opened, devices that will be subjected to reflow solder or other high temperature process must
 a) Mounted within 72 hours of factory conditions < 30 °C/60% RH, or
 b) Stored at <20% RH
- Devices require bake, before mounting, if: Humidity Indicator Card is > 20% when read at 23 ± 5 °C
- If baking is required, devices may be baked:
 a) 192 hours at 40°C, and <5% RH(dry air/nitrogen) or
 - b) 96 hours at 60° C, and <5% RH for all device containers
 - c) 24 hours at 125 °C
- Soldering Condition
 - a) Pb-free solder temperature profile



- b) Reflow soldering should not be done more than two times.
- c) When soldering, do not put stress on the LEDs during heating.
- d) After soldering, do not warp the circuit board.
- Repairing

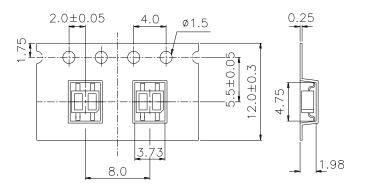
Repair should not be done after the LEDs have been soldered. When repairing is unavoidable, a double-head soldering iron should be used (as below figure). It should be confirmed beforehand whether the characteristics of the LEDs will or will not be damaged by repairing.



EVERLIGHT

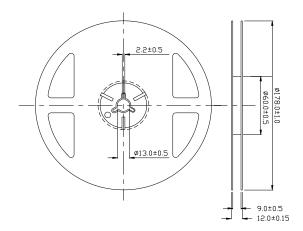
Taping Dimension

Progressive direction

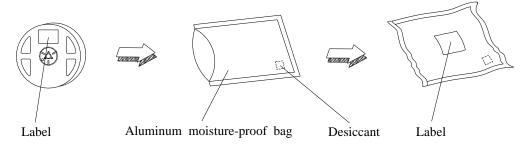


General Tolerance ±0.1 UNIT:mm

Reel Dimensions



Note: The tolerances unless mentioned is ± 0.1 mm ,Unit = mm **Moisture Resistant Packaging**





Packing Quantity Specification

- 1. 1000 Pcs/ 1Reel
- 2. 15 Reel /1 Box
- 3. 2 Box/ 1 Carton

Label Form Specification

ROHS POEV	ERLIGH	г
CPN: XXXXXXXXXXXXXXXXXXXXXXXXXXXXXXXXXXXX		2000000-2000000
	xxx-xxxxxxxxxxxx	0000000-0000000000000000000000000000000
LOT NO: QTY:	HUE:	
CAT:	REF:	

- CPN: Customer's Product Number
- P/N: Product Number
- QTY: Packing Quantity
- CAT: Luminous Intensity Rank
- HUE: Dom. Wavelength Rank
- REF: Forward Voltage Rank
- LOT No: Lot Number
- X: Month
- Reference: Identify Label Number

DISCLAIMER

- 1.EVERLIGHT reserves the right(s) on the adjustment of product material mix for the specification.
- 2. The product meets EVERLIGHT published specification for a period of twelve (12) months from date of shipment.
- 3. The graphs shown in this datasheet are representing typical data only and do not show guaranteed values.
- 4. When using this product, please observe the absolute maximum ratings and the instructions for using outlined in these specification sheets. EVERLIGHT assumes no responsibility for any damage resulting from the use of the product which does not comply with the absolute maximum ratings and the instructions included in these specification sheets.
- 5. These specification sheets include materials protected under copyright of EVERLIGHT. Reproduction in any form is prohibited without obtaining EVERLIGHT's prior consent.
- 6. This product is not intended to be used for military, aircraft, automotive, medical, life sustaining or life saving applications or any other application which can result in human injury or death. Please contact authorized Everlight sales agent for special application request.